WILEY

### RESEARCH ARTICLE

Revised: 18 November 2022

# Cognitive and clinical gender-related differences among binge-spectrum eating disorders: Analysis of therapy response predictors

Núria Mallorquí-Bagué<sup>1,2,3</sup> | María Lozano-Madrid<sup>2,4</sup> | Roser Granero<sup>2,5</sup> | Gemma Mestre-Bach<sup>6</sup> | Cristina Vintró-Alcaraz<sup>2,4</sup> | Isabel Sánchez<sup>2,4</sup> | Susana Jiménez-Murcia<sup>2,4,7</sup> | Fernando Fernández-Aranda<sup>2,4,7</sup>

<sup>1</sup>Department of Psychiatry, Hospital de Mataró, Consorci Sanitari del Maresme, Mataró, Spain

<sup>2</sup>Ciber Fisiopatologia Obesidad y Nutrición (CIBERobn), Instituto Salud Carlos III, Madrid, Spain

<sup>3</sup>Department of Psychology, University of Girona, Girona, Spain

<sup>4</sup>Department of Psychiatry, University Hospital of Bellvitge-IDIBELL, Barcelona, Spain

⁵Departament de Psicobiologia i Metodologia, Universitat Autònoma de Barcelona, Barcelona, Spain

<sup>6</sup>Universidad Internacional de La Rioja, La Rioja, Spain

<sup>7</sup>Department of Clinical Sciences, School of Medicine and Health Sciences, University of Barcelona, Barcelona, Spain

#### Correspondence

Fernando Fernández-Aranda, Department of Psychiatry, University Hospital of Bellvitge-IDIBELL, C/Feixa Llarga s/n, Hospitalet del Llobregat, Barcelona 08907, Spain. Email: ffernandez@bellvitgehospital.cat

#### Abstract

**Objective:** This study assessed gender-related differences in executive functions (decision-making, inhibitory control and cognitive flexibility), personality traits and psychopathological symptoms in binge-spectrum eating disorders (EDs). Secondly, we aimed to separately explore the predictive value of gender and executive functions in treatment outcome.

**Method:** A battery of self-reported and neurocognitive measures were answered by a sample of 85 patients (64 females) diagnosed with a binge-spectrum ED (41 BN; 44 binge eating disorder).

**Results:** Data showed gender-related differences in executive functioning, displaying women lower inhibitory control and lower cognitive flexibility than men. Regarding personality traits and psychopathology symptoms, women presented higher reward dependence and cooperativeness, as well as more drive for thinness, body dissatisfaction, bulimia, and somatisation symptoms than men. Finally, worse executive functioning, particularly having lower ability in concept formation seems to predict worse treatment outcomes and dropout in these patients.

**Conclusions:** We described gender specific neuropsychological, personality and psychopathological impairments in patients with binge-spectrum EDs. Moreover, difficulties in executive functioning might have an impact on treatment response, since patients with a lower ability in concept formation are less likely to benefit from treatment. The present results can help

Abbreviations: AN, Anorexia nervosa; ANCOVA, Analysis of covariance; BED, Binge eating disorder; BMI, Body Mass Index; BN, Bulimia nervosa; DSM-5, Diagnostic and Statistical Manual of Mental Disorders, Fifth Edition; EDI-2, Eating Disorders Inventory-2; EDs, Eating disorders; IGT, Iowa Gambling Task; SCL-90-R, Symptom Checklist-90 Revised; SCWT, Stroop Colour and Word Test; TCI-R, Temperament and Character Inventory-Revised; WCST, Wisconsin Card Sorting Test.

Núria Mallorquí-Bagué and María Lozano-Madrid Shared first authorship.

This is an open access article under the terms of the Creative Commons Attribution-NonCommercial License, which permits use, distribution and reproduction in any medium, provided the original work is properly cited and is not used for commercial purposes.

© 2022 The Authors. European Eating Disorders Review published by Eating Disorders Association and John Wiley & Sons Ltd.

378 | WILEY-

Núria Mallorquí-Bagué, Department of Psychiatry, Hospital de Mataró, Consorci Sanitari del Maresme, Mataró, Spain. Email: nmallorqui@csdm.cat

#### Funding information

Instituto de Salud Carlos III, Grant/Award Numbers: FIS PI17/01167, PI20/132; Department of Health of the Generalitat de Catalunya by the call, Grant/Award Number: SLT006/17/00246; 'Acció instrumental de programes de recerca orientats en l'àmbit de la recerca i la innovació en salut'; FEDER funds/ European Regional Development Fund; EU Grant Eat2beNice, Grant/Award Numbers: H2020-SFS-2016-2, Ref 728018; PRIME, Grant/Award Number: PRIME 847879; Ministerio de Educación, Cultura y Deporte, Grant/Award Numbers: FPU15/02911, FPU16/01453 improving current treatment approaches by tackling gender and individual differences.

MALLORQUÍ-BAGUÉ ET AL.

#### K E Y W O R D S

binge-spectrum, eating disorders, executive function, gender, personality, treatment, treatment outcome

### Highlights

- This is the first study assessing gender and executive functions as therapy response predictors in patients suffering from binge-spectrum eating disorders (EDs).
- This study is also pioneer in the study of gender-related differences in executive functioning, clinical and personality traits.
- Women with binge-spectrum EDs present more neuropsychological deficits and psychopathological symptoms than men.
- binge-spectrum ED patients with higher deficits in executive functioning display poorer therapy response.

## **1** | INTRODUCTION AND AIMS

Binge-spectrum eating disorders (EDs) encompasses those mental health conditions which are mainly characterised by recurrent binge eating episodes, this is bulimia nervosa (BN) and binge eating disorder (BED) (Agüera et al., 2019; American Psychiatric Association, 2013). During the last decades different studies have explored clinical and neuropsychological domains in this clinical population, and showed that individuals with binge-spectrum EDs frequently present psychological comorbidities, specific personality traits (Hudson et al., 2007; Welch et al., 2016) and executive impairments (Kittel et al., 2015; Perpiñá et al., 2017).

It has to be noted that on account of the low prevalence of EDs in males (Smink et al., 2012), most studies have only analysed female populations. Nevertheless, there are some studies that compared males and females with EDs, finding no major differences regarding general and eating psychopathology (Núñez-Navarro et al., 2012; Zayas et al., 2018). Studies which have explored executive impairments in men with EDs are scarce and do not allow for comparisons with females due to their small sample size (Cavedini et al., 2004; Chan et al., 2014; Grant & Chamberlain, 2019; Kekic et al., 2016; Wu, Giel, et al., 2013). Only one study comparing a rather small sample of females and males with EDs, specifically with anorexia nervosa (AN), has shown that both groups display similar impairments in decision-making (Tchanturia et al., 2012). However, no previous study has explored gender differences related to these dimensions in binge-spectrum ED patients.

According to previous studies in binge-spectrum EDs, executive impairments are mostly noticeable in decisionmaking, inhibitory control and cognitive flexibility (Aloi et al., 2015; Guillaume et al., 2015; Lavagnino et al., 2016), relevant cognitive abilities addressed in the present study. Besides, these executive deficits have been linked to high impulsivity-related personality traits, such as high novelty seeking (Cassin & Von Ranson, 2005; Fassino et al., 2011) and low persistence (Fernández-Aranda et al., 2019), as well as a tendency towards high anxiety, cognitive rigidity and compulsivity, reflected by elevated levels of harm avoidance (Cassin & Von Ranson, 2005; Claes, Jimenez-Murcia, et al., 2012a; Fassino et al., 2001).

More precisely, despite some inconsistent findings (Brand et al., 2007; Svaldi et al., 2010), most evidence points to significant decision-making deficits in binge-spectrum ED patients, which would reflect a poor ability to learn from the reward/punishment contingencies of their choices (Aloi et al., 2015; Guillaume et al., 2015; Matsumoto et al., 2015; Weider et al., 2015); which can be consistent with the preference for immediate rewards, overeating behaviours and experiencing binge eating episodes regardless of future consequences (Davis et al., 2004).

Inhibitory control is described as the ability to inhibit automatic/impulsive responses (MacKillop et al., 2016). When examining binge-spectrum EDs, results differ depending on the condition, BED or BN. For instance, although inhibitory control is significantly impaired in obese compared to normal weight individuals, the presence of BED is not apparently a relevant factor (Lavagnino et al., 2016; Wu, Hartmann, et al., 2013). In contrast, BN patients show small deficits in inhibition related to general stimuli, but larger difficulties when examining stimuli related to the disorder (e.g., food, body shape) (Kittel et al., 2015; Schag et al., 2013; Wu, Hartmann, et al., 2013). In this regard, these deficits could be acting as a maintenance factor (Eichen et al., 2017).

Finally, individuals with binge-spectrum EDs also display some cognitive flexibility impairments (Aloi et al., 2015; Guillaume et al., 2015), reflecting a difficulty to adapt their behaviour and thinking in response to the environment changes (Diamond, 2013; Rende, 2000). These impairments seem to be related to a decreased ability to handle negative affect, leading to a loss of control over eating (Dingemans et al., 2015).

The above-mentioned characteristics can have a direct impact on the treatment outcomes of individuals with binge-spectrum EDs. Evidence has pointed out that people with well-developed executive functions regulate their emotions in a healthier way and have more possibilities to benefit from treatment (Lantrip et al., 2016). In this regard, binge-spectrum EDs treatment includes activities (e.g., homework assignments, cognitive restructuring, monitor behaviour) that require good executive functioning abilities (Hybel et al., 2017; Mohlman & Gorman, 2005). Thus, it is expected that people with higher deficits in executive functioning are less likely to benefit from treatment (Hybel et al., 2017), which may negatively impact their therapy response (Lucas et al., 2021).

With this in mind, the first aim of this study was to assess gender differences in executive functions (decision-making, inhibitory control, and cognitive flexibility), personality traits and psychopathology, in patients seeking treatment for a binge-spectrum ED. Secondly, we aimed to separately explore the predictive value of gender and executive functions in treatment outcome, particularly in the risk of dropout or bad outcome (considered as dropout or non-remission).

## 2 | METHODS

### 2.1 | Participants

The present study included a total sample of 85 participants diagnosed with BN or BED according to the DSM-5 diagnostic criteria (American Psychiatric Association, 2013). Participants with AN binge-purging subtype were not included in our study since the main feature of this disorder is a consistent food restriction that leads to an extremely low body weight (vs. bingespectrum EDs, mainly characterised by recurrent binge eating episodes). Participants were recruited and diagnosed by experienced clinicians at the ED Unit within the Department of Psychiatry at a tertiary referral hospital in Barcelona. All participants were informed about the research procedures and gave their informed consent in writing. Procedures were approved by the Ethical Committee of the abovementioned institution. Exclusion criteria for being part of the study were: (1) history of chronic medical illness or neurological condition that might affect cognitive function; (2) history of head trauma with loss of consciousness for more than 2 min; (3) learning disability or intellectual disability; (4) age under 18 or over 60 (to discard neuropsychological deficits associated with the age).

# 2.2 | Procedure, assessment and treatment

All participants underwent a clinical assessment as part of the standard protocol stablished at the ED Unit. This includes sociodemographic information, anthropometric data such as weight and Body Mass Index, as well as psychopathological and personality measures. Participants also completed a comprehensive neuropsychological assessment, including several neuropsychological tests to cover the main aspects of executive function. They were administered by a trained psychologist in a single session and in a specific order. Internal consistency in the sample of the study was between good to excellent for all the psychometrical scales (Cronbach's alpha values are shown in Table 1.

### 2.2.1 | Executive functions

### Decision making

The Iowa Gambling Task (IGT) (Bechara et al., 1994) is a computerised task to evaluate decision-making, which has also been proposed as a measure of choice impulsivity (Eisinger et al., 2016). It involves a total of 100 turns distributed across four decks of cards (A, B, C, and D), and each time the participant selects a deck, a specified amount of play money is awarded. However, the rewards are interspersed with probabilistic punishments (monetary losses with different amounts). Therefore, participants are instructed to try to win as much money as possible and to avoid losing as much money as they can. Also, they may choose cards from any deck, and switch decks at any time. This test is scored by subtracting the number of cards selected from decks A and B from the number of cards selected from decks C and D. Decks A and B are disadvantageous, as the final loss is higher than the final gain; however, decks C and D are advantageous,

# TABLE 1 Descriptive of the sample

	Total $(n = 85)$		Wom	Women $(n = 64)$		Aen (n = 2)	21)		
	n	%	n	%	n	l	%	р	<b>d</b>
Marital status									
Single	45	52.9%	33	51.6%	1	2	57.1%	0.886	0.11
Married - partner	30	35.3%	23	35.9%		7	33.3%		0.05
Divorced - separated	10	11.8%	8	12.5%		2	9.5%		0.10
Education									
Primary	39	45.9%	33	51.6%		6	28.6%	0.166	0.48
Secondary	35	41.2%	23	35.9%	1	2	57.1%		0.44
University	11	12.9%	8	12.5%		3	14.3%		0.05
Employment									
Unemployed	34	40.0%	26	40.6%		8	38.1%	0.837	0.05
Employed/Student	51	60.0%	38	59.4%	1	3	61.9%		
ED subtype									
Bulimia	41	48.2%	28	43.8%	1	3	61.9%	0.149	0.37
Binge eating disorder	44	51.8%	36	56.3%		8	38.1%		
	α	Mean	SD	Mean	SD	Mean	SD	р	d
Chronological age (years-old)		36.99	11.45	37.22	10.82	36.29	13.46	0.748	0.08
Onset of the ED (years-old)		25.82	11.15	24.84	10.62	28.81	12.41	0.158	0.34
Duration of the ED (years)		11.69	10.39	12.32	9.83	9.76	11.98	0.330	0.23
Body mass index (kg/m <sup>2</sup> )		34.38	9.95	35.26	10.00	31.67	9.52	0.152	0.37
EDI drive for thinness	0.871	13.94	5.16	14.69	4.61	11.67	6.14	0.019*	0.56 <sup>4</sup>
EDI Body dissatisfaction	0.906	19.88	7.40	21.58	5.92	14.71	9.08	<0.001*	0.90 <sup>4</sup>
EDI interoceptive awareness	0.871	11.85	6.64	11.98	6.27	11.43	7.81	0.741	0.08
EDI Bulimia	0.782	9.99	4.55	10.72	4.36	7.76	4.52	0.009*	0.67
EDI interpersonal distrust	0.910	5.89	5.50	5.72	5.48	6.43	5.65	0.611	0.13
EDI ineffectiveness	0.950	11.91	7.43	12.48	6.67	10.14	9.34	0.212	0.29
EDI maturity fears	0.874	8.22	5.72	7.94	5.71	9.10	5.81	0.424	0.20
EDI perfectionism	0.804	5.22	4.24	5.34	4.18	4.86	4.51	0.651	0.11
EDI impulse regulation	0.819	6.20	5.83	5.92	5.61	7.05	6.53	0.446	0.18
EDI ascetic	0.701	7.38	3.84	7.64	3.57	6.57	4.57	0.271	0.26
EDI social insecurity	0.882	7.87	5.24	8.03	4.98	7.38	6.08	0.625	0.12
EDI total score	0.973	108.35	43.59	112.05	39.06	97.10	54.74	0.174	0.31
SCL-90R somatisation	0.765	1.97	0.89	2.13	0.88	1.47	0.74	0.003*	0.82 <sup>4</sup>
SCL-90R obsessive-compuls.	0.911	2.01	0.94	2.06	0.91	1.85	1.01	0.365	0.22
SCL-90R interpersonal sens.	0.914	2.06	1.02	2.12	0.98	1.88	1.11	0.337	0.24
SCL-90R depression	0.933	2.29	0.96	2.36	0.90	2.07	1.11	0.236	0.28
SCL-90R anxiety	0.925	1.66	0.97	1.66	0.94	1.64	1.06	0.926	0.02
SCL-90R hostility	0.843	1.39	0.99	1.32	0.95	1.60	1.10	0.253	0.28
SCL-90R phobic anxiety	0.889	1.18	1.01	1.25	0.97	0.97	1.13	0.285	0.26
SCL-90R paranoia	0.825	1.40	0.80	1.39	0.75	1.43	0.96	0.832	0.05

#### TABLE 1 (Continued)

· · · · ·									
	α	Mean	SD	Mean	SD	Mean	SD	р	d
SCL-90R psychotic	0.868	1.33	0.79	1.35	0.78	1.28	0.84	0.731	0.09
SCL-90R GSI	0.976	1.81	0.80	1.86	0.76	1.65	0.89	0.299	0.25
SCL-90R PST	0.976	66.08	17.10	67.16	15.70	62.81	20.90	0.315	0.24
SCL-90R PSDI	0.976	2.36	0.60	2.40	0.57	2.23	0.69	0.269	0.27
TCI-R novelty seeking	0.825	102.27	16.62	101.89	17.15	103.43	15.21	0.715	0.09
TCI-R harm avoidance	0.942	123.29	20.37	125.13	18.25	117.71	25.51	0.149	0.33
TCI-R reward dependence	0.779	100.76	16.31	102.88	16.47	94.33	14.32	0.037*	0.55 <sup>a</sup>
TCI-R persistence	0.845	100.01	19.23	98.88	19.33	103.48	18.97	0.344	0.24
TCI-R self-directedness	0.905	111.52	19.31	112.00	17.29	110.05	24.91	0.690	0.09
TCI-R cooperativeness	0.922	133.73	18.30	136.70	16.44	124.67	20.98	0.008*	0.64 <sup>a</sup>
TCI-R self-transcendence	0.894	63.68	14.59	63.31	12.90	64.81	19.18	0.686	0.09

Abbreviations: SD, standard deviation;  $\alpha$ , Cronbach's alpha in the sample.

<sup>a</sup>Bold: effect size into the moderate (|d| > 0.50) to high range (|d| > 0.80).

\*Bold: significant comparison (.05 level).

since the punishments are smaller. Higher scores indicate better performance on the task while negative scores indicate persistently choosing disadvantageous decks.

### Inhibitory control

The Stroop Colour and Word Test (Golden, 1978, 2001) is an extensively used neuropsychological test to assess one's cognitive ability to override the dominant behavioural response to stimuli, namely inhibitory control (including response inhibition and interference control). It consists of three different lists: a word list containing names of colours (red, green or blue) printed in black ink (Stroop word-reading or SWR), a colour list that comprises the item 'XXXX' printed in colour red, green or blue ink (Stroop colour-naming or SCN), and a colourword list (Stroop colour-word or SCW) comprised of names of colours (red, green or blue) in a colour ink (red, green or blue) that does not match the written name. Three final scores are obtained based on the number of items that the participant is able to read on each of the three lists in a time window of 45 s. In addition, there is also an interference score that is computed based on the three lists (SCW –  $[(SWR \times SCN)/(SWR + SCN)]$ ) and it explores the individual's cognitive flexibility and the ability to inhibit cognitive interference.

### Cognitive flexibility

The Wisconsin Card Sorting Test: Computer Version 4-Research edition (WCST:CV4) (Lezak et al., 2012) is a computerised set-shifting task for assessing cognitive flexibility. It includes 128 cards that vary according to three attributes: *number*, *colour* and *shape*. The participant has to pile the cards beneath four reference cards that also vary along these same dimensions and, in order to succeed they have to settle upon a predetermined sorting rule. The only feedback given to the participant is the word 'right' or 'wrong' after each sorting. Initially, colour is the correct sorting category, and positive feedback is given only if the card is placed in the pile with the same colour. After 10 consecutive correct sorts the rule changes. Thus, positive feedback is only given when the sorting matches the new category. By trial and error, the participant must learn to change the sorting categories according to the given feedback. There are up to six attempts to derive a rule, providing rule shifts in the following category sequence: colour-shape-numbercolour-shape-number. Participants are not informed of the correct sorting principle and that it shifts during the test. The test is completed when all 128 cards are sorted or after the six full categories are completed. A number of categories relevant for cognitive flexibility are recorded: the number of completed categories, trials to complete the first category and the percentage of perseverative errors (i.e., failures to change sorting strategy after negative feedback).

# 2.2.2 | Psychopathological symptoms and personality traits

The *Symptom Checklist-90 Revised* (SCL-90-R) (Derogatis, 1994) is a 90-item questionnaire that evaluates psychopathological symptoms through nine subscales: somatisation, obsessive compulsion, interpersonal

sensitivity, depression, anxiety, hostility, phobic anxiety, paranoid ideation, and psychoticism. It also includes a global severity index, designed to measure overall psychological distress. This instrument has demonstrated satisfactory psychometric properties in the Spanish version (González de Rivera, J.L., et al., 2002). Cronbach's alpha values in the study are displayed in Table 1.

The *EDs Inventory-2* (eating symptoms levels (EDI-2)) (Garner, 1991) is a 91-item self-report questionnaire that assesses the following ED factors: drive for thinness, bulimia, body dissatisfaction, ineffectiveness, perfectionism, interpersonal distrust, interoceptive awareness, maturity fears, asceticism, impulse regulation, and social insecurity. The instrument presented satisfactory psychometric properties in Spanish population (Garner, 1998). Cronbach alpha values in the study are displayed in Table 1.

The *Temperament and Character Inventory-Revised* (TCI-R) (Cloninger et al., 1994), is a reliable and valid 240-item questionnaire that measures seven personality dimensions: four temperament dimensions (novelty seeking, harm avoidance, reward dependence, and persistence) and three about character (self-directedness,

10990968, 2023, 3, Downloaded from https://onlinelibrary.wiley

.com/doi/10.1002/erv.2961 by University Of Oxford Bodleian Libraries,

, Wiley Online Library on [25/05/2023]. See

the Terms

and Condit

(http

on Wiley Online Library

for rules of

use; OA articles

are governed by the applicable Creative Com

cooperativeness, and self-transcendence). Spanish validation (Gutiérrez-Zotes et al., 2004) was used in this study. Cronbach alpha values in the study are displayed in Table 2.

# 2.3 | Cognitive behavioural therapy intervention

All patients underwent cognitive behavioural therapy in a group setting. Groups were sorted based on the diagnosis (BN or BED); they consisted of 16 weekly sessions in which the following topics were addressed: psychoeducation of the disorder (BN or BED), eating monitoring, regular nutritional patterns, cognitive restructuring, emotion regulation, training in problem solving strategies, and improving self-esteem and body image. More detailed information about the treatments conducted in this EDs Unit can be found at Agüera et al. (2017).

According to the DSM-5 (American Psychiatric Association, 2013), patients were classified as good outcome (complete remission -no ED criteria have been met for a sustained period of time- or partial remission -some but

	Womer $(n = 64)$	-	Men (n	- 21)		
	$\frac{(n-04)}{Mean}$	SD	Mean	$\frac{1-21}{SD}$	р	<i>d</i>
Stroop words	110.15	9.89	85.78	26.76	<0.001*	1.21 <sup>a</sup>
Stroop colours	76.18	14.35	83.80	18.87	0.048*	0.51 <sup>a</sup>
Stroop words/Colours	46.06	6.46	44.76	8.98	0.457	0.17
Stroop interference	1.29	5.02	4.99	5.35	0.005*	0.71 <sup>a</sup>
WCST total trials	101.95	16.95	97.16	17.47	0.259	0.28
WCST correct	68.61	9.24	72.73	9.21	0.087	0.45
WCST perseverative errors	17.73	11.67	12.38	6.66	0.049*	0.56 <sup>a</sup>
WCST non-perseverative errors	15.61	10.20	12.05	7.40	0.139	0.40
WCST conceptual	59.52	13.22	66.33	10.29	0.038*	0.58 <sup>a</sup>
WCST categories completed	4.65	1.45	5.61	1.09	0.007*	0.75 <sup>a</sup>
WCST trials complet 1st categ.	27.33	21.67	15.13	8.94	0.016*	0.74 <sup>a</sup>
IGT Raw1	-2.12	4.75	-1.54	4.84	0.630	0.12
IGT Raw2	-0.20	6.22	0.32	7.19	0.749	0.08
IGT Raw3	-0.70	5.74	2.32	9.08	0.083	0.40
IGT Raw4	0.56	8.96	2.66	6.56	0.340	0.27
IGT Raw5	-0.42	8.41	-0.34	6.68	0.967	0.01
IGT total raw	-2.88	21.44	3.44	23.32	0.264	0.28

**TABLE 2**Comparison of theneuropsychological measures:ANCOVA adjusted by age and education

Abbreviation: SD: standard deviation.

<sup>a</sup>Bold: effect size into the moderate (|d| > 0.50) to high range (|d| > 0.80).

\*Bold: significant comparison (0.05 level).

not all criteria have been met for a sustained period of time-) or poor outcome (non-remission or dropout).

### 2.4 | Statistical analyses

Data analysis was carried out with Stata16 for Windows (StataCorp, 2019). Comparison between men and women was based on chi-square test  $(\chi^2)$  for the categorical sociodemographic data. T-TEST compared mean values obtained for men and women in quantitative measures for sociodemographic data, EDI-2, psychopathological state (SCL-90-R) and personality profile (TCI-R). Analysis of covariance (ANCOVA, adjusted by age and education levels) compared psychoneurological measures between the groups defined by the participants' gender. The effect size of these comparisons was estimated with the standardized Cohen-d coefficient, considering null effect for |d| < 0.20, low-poor for |d| > 0.20, moderate-medium for |d| > 0.50 and large-high for |d| >0.80 (Kelley & Preacher, 2012). Finner-method was used to control Type-I error due to the multiple statistical comparisons (this procedure is included into the Familywise error rate stepwise procedures, offering a more powerful test than the classical Bonferroni correction) (Finner, 1993).

## 3 | RESULTS

### 3.1 | Characteristics of the sample

Table 1 includes the descriptive indices of the variables in the study, both for the total sample and stratified and compared by sex. Differences between genders were found in the EDI-2 drive for thinness, body dissatisfaction, and bulimia scales (higher mean scores in women), and SCL-90R somatisation (higher mean scores in women). Higher mean scores were reported by women in the reward dependence and cooperativeness dimensions of the TCI-R personality questionnaire.

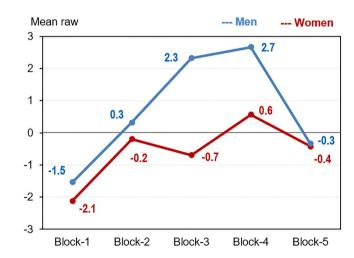
# 3.2 | Comparison of the neuropsychological measures

Table 2 includes the gender comparisons of the neuropsychological profiles obtained in the ANCOVA analysis (adjusted by the participants' age and education). Women obtained statistically higher means in the Stroop words (M = 110.2 vs. M = 85.8, p < 0.001, |d| = 1.21), and lower means in the Stroop colours (M = 76.2 vs. M = 83.8, p = 0.048, |d| = 0.51) and the Stroop interference scales (M = 1.3 vs. M = 5.0, p = 0.005, |d| = 0.71). Women also registered worse performance in the following WCST subscales: perseverative errors (M = 17.7 vs. M = 12.4, p = 0.049, |d| = 0.56), conceptual (M = 59.5 vs. M = 66.3, p = 0.038, |d| = 0.58), categories completed (M = 4.7 vs. M = 5.6, p = 0.007, |d| = 0.75), and trials to complete the first category (M = 27.3 vs. M = 15.1, p = 0.016, |d| = 0.74). Figure 1 shows the line-plots for the overall performance profiles on the IGT, stratified by gender. The examination of the pattern showed a better performance for men compared to women. Figure 2 includes the radarchart with the standardized mean scores in the psychoneurological measures of the study, which provides a summary of the results.

# 3.3 | Predictive capacity of the neurological profile on the therapy outcome

Figure 3 includes the stacked-bar-chart with the distribution of the treatment outcomes stratified by sex. No statistical differences were found comparing sexes in the distribution of the outcomes ( $\chi^2 = 4.17$ , df = 3, p = 0.244).

Table 3 contains the results of the logistic regression measuring the contribution of gender and psychoneurological profile on the risk of dropout (first model) and the risk of a bad treatment outcome (dropout or nonremission, second model), adjusting by the covariates age and education levels. The likelihood of dropout or bad outcome (dropout or non-remission) was increased for patients with lower scores in the WCST conceptual and WCST trials to complete the first category.



**FIGURE1** Line-plot for the overall performance on the Iowa gambling task (IGT) profiles. [Colour figure can be viewed at wileyonlinelibrary.com]


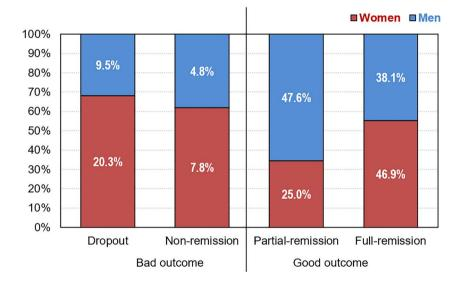


FIGURE 2 Radar-chart with the standardized mean scores in the psychoneurological measures. [Colour figure can be viewed at wileyonlinelibrary.com]





# 4 | DISCUSSION

This study aimed to assess gender differences in executive functioning (i.e.: decision-making, inhibitory control, and cognitive flexibility), personality traits, and psychopathology in patients seeking treatment for binge-spectrum EDs. It also aimed to examine if gender and executive functions would be potential predictors of treatment outcome. In this respect, the results showed several gender-related differences regarding executive functioning, specifically, women displayed lower inhibitory control and lower cognitive flexibility than men. As for personality and psychopathology measures, women with binge-spectrum EDs presented higher reward dependence and cooperativeness, as well as more drive for thinness, body dissatisfaction, bulimia and somatisation symptoms than men. Finally, having lower ability in concept formation seems to predict dropout and bad outcome (dropout or non-remission) in binge-spectrum ED patients.

Research in general population points to decision making not being consistently different between genders. Nevertheless, women apparently display a greater sensitivity to both rewarding and punishing outcomes, indicating that information used to influence decisions seems to be processed differently by women and men (Grissom & Reyes, 2019). To our knowledge, no previous studies have explored gender-related executive functioning differences in binge-spectrum EDs. However, no gender differences in decision-making patterns were reported in one study conducted with individuals suffering from AN (Tchanturia et al., 2012). In line with this previous study, our results add some extra evidence on the field of EDs, by showing similar overall decision-making patterns in women and men with binge-spectrum EDs. Still, our results show a slightly more maladaptive

I AL.							WIL.	EY_	505
ibution of sex and profile on treatment logistic regression education		B	SE	р	OR	95%Cl	OR	H-L	NR <sup>2</sup>
	Criterion: dropout								
	Age (years-old)	-0.066	0.032	0.039	0.937	0.880	0.997	0.761	0.279
	Education level	-0.369	0.240	0.124	0.691	0.432	1.106		
	Sex $(0 = \text{women}; 1 = \text{men})$	-1.370	0.928	0.140	0.254	0.041	1.567		
	WCST conceptual	-0.060	0.034	0.047	0.942	0.882	0.998		
	WCST trials complete first cat.	-0.066	0.034	0.049	0.936	0.876	0.999		
	Criterion: bad outcome <sup>a</sup>								
	Age (years-old)	-0.043	0.027	0.106	0.958	0.909	1.009	0.175	0.259
	Education level	-0.344	0.209	0.100	0.709	0.470	1.068		
	Sex $(0 = \text{women}; 1 = \text{men})$	-1.299	0.795	0.102	0.273	0.057	1.295		
	WCST conceptual	-0.059	0.031	0.048	0.943	0.887	0.995		
	WCST trials complete first cat.	-0.068	0.030	0.024	0.934	0.881	0.991		
	<i>Note</i> : Results obtained in the second st	en of the l	logistic i	regressio	n Italic	font: co	variates	List of	F

*Note*: Results obtained in the second step of the logistic regression. Italic font: covariates. List of predictors: Stroop Interference, WCST Perseverative errors, WCST Conceptual, WCST Categories completed, WCST Trials to Complet First Category.

Abbreviations: SE, standard error; OR, odds ratio; H-L, Hosmer-Lemeshow test (*p-value*);  $NR^2$ , Nagelkerke's pseudo- $R^2$ .

<sup>a</sup>Bad outcome: dropout or non-remission.

learning-through-the-task pattern in women, which could be an indicator of increased risk of experiencing binge eating episodes in comparison to men (Davis et al., 2004).

Additionally, evidence in general population suggests weak gender differences in inhibitory control, revealing a small female advantage, probably better explained through superior verbal rather than inhibition abilities (Grissom & Reyes, 2019; Mansouri et al., 2016). In contrast, gender differences in cognitive flexibility are not consistent across studies in healthy population, although recent studies failed to report gender differences in this ability (Faustino et al., 2022; Miranda et al., 2020). Focussing on the EDs field, inhibitory control and cognitive flexibility impairments have previously been associated with EDs, especially with binge-spectrum EDs (Wu, Hartmann, et al., 2013). Yet, the present results are the first to report some gender-related differences in these domains, with women showing higher impairments than men. Analogous results have been found when exploring other similar conditions characterised by difficulties in impulse control mechanisms (Mallorquí-Bagué et al., 2021), indicating that females might be at a higher risk of developing specific pathologies due to their enhanced neuropsychological impairments.

When comparing women and men according to personality traits and psychopathology, some significant results were observed. First of all, males suffering from a binge-spectrum ED presented lower cooperativeness and reward dependence than women. Likewise, a previous study conducted with all EDs sub-types reported lower harm avoidance, reward dependence, and cooperativeness in men than women (Núñez-Navarro et al., 2012). Similar related personality differences exist in the general population with no EDs, which have been postulated to evolve partially from psychological adaptations (Schmitt et al., 2017). Yet, these differences could have an impact on the course of treatment of EDs, given that lower scores in reward dependence can predict higher dropout (Agüera et al., 2017). Secondly, women score higher on drive for thinness, body dissatisfaction and somatisation symptoms, factors which seem to be linked to higher ED severity and worse psychotherapy response (Claes, Jiménez-Murcia, et al., 2012b; Hintsanen et al., 2012; Rodríguez-Cano et al., 2014).

On the other hand, some neuropsychological variables were pointed out as predictors of treatment outcome in binge-spectrum EDs yet gender was not. Thus, women and men showed a similar likelihood of abandoning treatment or having a bad outcome (including dropout or non-remission). It has previously been suggested that gender differences could make an impact on the efficacy of current available treatments for patients with EDs (Strother et al., 2012). In fact, a previous study highlighted that the risk of dropout was higher in men with BN; however, they were also more likely to obtain full remission in comparison with females

**TABLE 3** Contribution of sex and neuropsychological profile on treatment outcomes: Stepwise logistic regression adjusted by age and education 385

MALLORQUÍ-BAGUÉ ET AL.

(Agüera et al., 2017). Our results would not support this previous study; hence, it seems that the role of gender differences in treatment outcome should be further explored in order to elucidate this issue.

Regarding executive functioning, our study revealed that some WCST subscales (i.e.: conceptual level responses and trials to complete the first category) predict worse treatment outcome in patients with bingespectrum EDs. Both subscales are a measure of what it is known as concept formation; that is the ability of forming and maintaining new concepts and rules, and trying new hypotheses when receiving negative feedback (Perrine, 1993). Low scores in concept formation are a reflection of reduced cognitive flexibility, which in AN patients has been linked to enhanced rigid cognitive and behavioural patterns that can negatively affect daily functioning, clinical symptoms and treatment (Duriez et al., 2021). However, there is a lack of research in bingespectrum EDs, only a recent study suggested that deficits in executive functioning are weakly related or even not related to becoming abstinent of binge eating symptomatology (Dingemans et al., 2020). According to these findings, it would be convenient to develop future investigations to clarify the involvement of cognitive flexibility in treatment outcome of the heterogeneous EDs spectrum.

The results of this study should be considered within the context of some limitations. Firstly, only patients seeking treatment for ED were assessed and they might not be representative of all patients with EDs. Future studies should also test ED samples of other clinical and non-clinical settings. Secondly, some of the measures used are self-reported and despite being validated and highly used in the studied population they are susceptible to recall biases. Finally, the prevalence of men suffering from and seeking treatment for an EDs is still low compared to women, and this makes it difficult to collect large samples. Thus, although in this study the size of males group is adequate for the statistical analysis performed, future studies should further test these variables with larger samples.

# 5 | CONCLUSIONS

To our knowledge, this is the first study to assess the role of gender and executive functions in binge-spectrum EDs treatment outcome. It is also the first study to focus on gender-related differences according to three different facets in this clinical population: psychopathological symptoms, personality traits and executive functioning. Primarily, the present results show that women with binge-spectrum EDs present more accentuated neuropsychological deficits and psychopathological symptoms than men with binge-spectrum EDs. Moreover, patients with higher deficits in executive functioning, appear to be less likely to benefit from treatment, since poorer therapy response is particularly displayed by these patients. This study appears to have some clinical implications, since its results point out the necessity to adapt intervention protocols to the specific profile of binge-spectrum ED patients. It seems that patients with impairments in executive functions may benefit from adding some adjunctive therapy that particularly targets these deficits-For instance, Cognitive Remediation Therapy (Hagan et al., 2020) or Inhibitory Control Training (Turton et al., 2018), among others.

### **AUTHOR CONTRIBUTIONS**

Núria Mallorquí-Bagué, María Lozano-Madrid, Susana Jiménez-Murcia and Fernando Fernández-Aranda contributed to the development of the study concept and design. Roser Granero performed the statistical analysis. María Lozano-Madrid, Gemma Mestre-Bach, Cristina Vintró-Alcaraz and Isabel Sánchez aided with data collection. Núria Mallorquí-Bagué, María Lozano-Madrid, Roser Granero, Susana Jiménez-Murcia and Fernando Fernández-Aranda aided with interpretation of data and the writing of the manuscript.

### ACKNOWLEDGEMENTS

We thank CERCA Programme/Generalitat de Catalunya for institutional support. This manuscript and research were supported by grants from the Instituto de Salud Carlos III (ISCIII) (FIS PI17/01167 and PI20/132), by the SLT006/17/00246 grant, funded by the Department of Health of the Generalitat de Catalunya by the call 'Acció instrumental de programes de recerca orientats en l'àmbit de la recerca i la innovació en salut' (PERIS) and co-funded by FEDER funds/European Regional Development Fund, a way to build Europe. CIBERObn is an initiative of ISCIII. Additional support received from EU Grant Eat2beNice (H2020-SFS-2016-2; Ref 728018) and PRIME (PRIME 847879). MLM and CVA are supported by a predoctoral grant of the Ministerio de Educación, Cultura y Deporte (FPU15/02911; FPU16/01453).

### **CONFLICT OF INTEREST**

Fernando Fernández-Aranda received consultancy honoraria from Novo Nordisk and editorial honoraria as EIC from Wiley. The rest of the authors declare no conflict of interest. The funders had no role in the design of the study; in the collection, analyses or interpretation of data; in the writing of the manuscript or in the decision to publish the results.

### DATA AVAILABILITY STATEMENT

The datasets generated and/or analysed during the current study are not publicly available due to ethical restrictions in order to protect the confidentiality of the participants, but are available from the corresponding author on reasonable request.

### REFERENCES

- Agüera, Z., Mallorquí-Bagué, N., Lozano-Madrid, M., Stengel, A., Zipfel, S., & Fernández-Aranda, F. (2019). Binge-eating, bulimia, and other eating disorders. *Encyclopedia of Endocrine Diseases*, 473–481. https://doi.org/10.1016/B978-0-12-801238-3. 64971-1
- Agüera, Z., Sánchez, I., Granero, R., Riesco, N., Steward, T., Martín-Romera, V., Jimenez-Murcia, S., Romero, X., Caroleo, M., Segura-Garcia, C., Menchon, J. M., & Fernández-Aranda, F. (2017). Short-term treatment outcomes and dropout risk in men and women with eating disorders. *European Eating Dis*orders Review, 25(4), 293–301. https://doi.org/10.1002/erv.2519
- Aloi, M., Rania, M., Caroleo, M., Bruni, A., Palmieri, A., Cauteruccio, M. A., De Fazio, P., & Segura-García, C. (2015). Decision making, central coherence and set-shifting: A comparison between binge eating disorder, anorexia nervosa and healthy controls. *BMC Psychiatry*, 15(1), 1–10. https://doi.org/10.1186/ s12888-015-0395-z
- American Psychiatric Association. (2013). *Diagnostic and statistical manual of mental disorders* (5th ed.). American Psychiatric Association.
- Bechara, A., Damasio, A. R., Damasio, H., & Anderson, S. W. (1994). Insensitivity to future consequences following damage to human prefrontal cortex. *Cognition*, 50(1–3), 7–15. https:// doi.org/10.1016/0010-0277(94)90018-3
- Brand, M., Franke-Sievert, C., Jacoby, G. E., Markowitsch, H. J., & Tuschen-Caffier, B. (2007). Neuropsychological correlates of decision making in patients with bulimia nervosa. *Neuropsychology*, *21*(6), 742–750. https://doi.org/10.1037/0894-4105.21. 6.742
- Cassin, S. E., & Von Ranson, K. M. (2005). Personality and eating disorders: A decade in review. *Clinical Psychology Review*, 25(7), 895–916. https://doi.org/10.1016/j.cpr.2005.04.012
- Cavedini, P., Bassi, T., Ubbiali, A., Casolari, A., Giordani, S., Zorzi, C., & Bellodi, L. (2004). Neuropsychological investigation of decision-making in anorexia nervosa. *Psychiatry Research*, 127(3), 259–266. https://doi.org/10.1016/j.psychres.2004.03.012
- Chan, T. W. S., Ahn, W. Y., Bates, J. E., Busemeyer, J. R., Guillaume, S., Redgrave, G. W., Danner, U. N., & Courtet, P. (2014). Differential impairments underlying decision making in anorexia nervosa and bulimia nervosa: A cognitive modeling analysis. *International Journal of Eating Disorders*, 47(2), 157–167. https://doi.org/10.1002/eat.22223
- Claes, L., Jiménez-Murcia, S., Agüera, Z., Castro, R., Sánchez, I., Menchôn, J. M., & Fernández-Aranda, F. (2012a). Male eating disorder patients with and without non-suicidal self-injury: A comparison of psychopathological and personality features. *European Eating Disorders Review*, 20(4), 335–338. https://doi. org/10.1002/erv.1161
- Claes, L., Jimenez-Murcia, S., Agüera, Z., Sánchez, I., Santamaría, J., Granero, R., & Fernández-Aranda, F. (2012b). Eating

disorders and pathological gambling in males: Can they Be Differentiated by means of weight history and temperament and character traits? *Eating Disorders*, *20*(5), 395–404. https://doi.org/10.1080/10640266.2012.715517

- Cloninger, C. R., Przybeck, T. R., Svrakic, D. M., & Wetzel, R. D. (1994). The temperament and character inventory (TCI): A guide to its development and use. Center for Psychobiology of Personality, Washington University.
- Davis, C., Levitan, R. D., Muglia, P., Bewell, C., & Kennedy, J. L. (2004). Decision-making deficits and overeating: A risk model for obesity. *Obesity Research*, 12(6), 929–935. https://doi.org/ 10.1038/oby.2004.113
- Derogatis, L. (1994). *SCL-90-R. Cuestionario de 90 síntomas*. [SCL-90-R. 90-Symptoms Questionnaire]. (TEA, Ed.).
- Diamond, A. (2013). Executive functions. Annual Review of Psychology, 64(1), 135–168. https://doi.org/10.1146/annurevpsych-113011-143750
- Dingemans, A. E., van Son, G. E., Vanhaelen, C. B., & van Furth, E. F. (2020). Depressive symptoms rather than executive functioning predict group cognitive behavioural therapy outcome in binge eating disorder. *European Eating Disorders Review*, 28(6), 620–632. https://doi.org/10.1002/erv.2768
- Dingemans, A. E., Visser, H., Paul, L., & Van Furth, E. F. (2015). Set-shifting abilities, mood and loss of control over eating in binge eating disorder: An experimental study. *Psychiatry Research*, 230(2), 242–248. https://doi.org/10.1016/j.psychres. 2015.09.001
- Duriez, P., Kaya Lefèvre, H., Di Lodovico, L., Viltart, O., & Gorwood, P. (2021). Increased cognitive flexibility mediates the improvement of eating disorders symptoms, depressive symptoms and level of daily life functioning in patients with anorexia nervosa treated in specialised centres. *European Eating Disorders Review*, *29*(4), 600–610. https://doi.org/10. 1002/erv.2829
- Eichen, D. M., Chen, E., Boutelle, K. N., & McCloskey, M. S. (2017). Behavioral evidence of emotion dysregulation in binge eaters. *Appetite*, 111, 1–6. https://doi.org/10.1016/j.appet.2016.12.021
- Eisinger, A., Anna, M., Máté, G., Edina, S., Zsolt, D., & Gyöngyi, K. (2016). Iowa gambling task: Illustration of a behavioral measurement. *Neuropsychopharmacologia Hungarica*, 18(1), 45-55.
- Fassino, S., Daga, G. A., Pierò, A., Leombruni, P., & Rovera, G. G. (2001). Anger and personality in eating disorders. *Journal of Psychosomatic Research*, 51(6), 757–764. https://doi.org/10. 1016/S0022-3999(01)00280-X
- Faustino, B., Oliveira, J., & Lopes, P. (2022). Normative scores of the Wisconsin Card Sorting Test in a sample of the adult Portuguese population. *Applied Neuropsychology. Adult, 29*(4), 767–774. https://doi.org/10.1080/23279095.2020.1810040
- Fernández-Aranda, F., Granero, R., Mestre-Bach, G., Steward, T., Müller, A., Brand, M., Mena-Moreno, T., Vintro-Alcaraz, C., Pino-Gutierrez, A. d., Moragas, L., Mallorqui-Bague, N., Aymami, N., Gomez-Pena, M., Lozano-Madrid, M., Menchon, J. M., & Jimenez-Murcia, S. (2019). Spanish validation of the pathological buying screener in patients with eating disorder and gambling disorder. *Journal of Behavioral Addictions*, 8(1), 123–134. https://doi.org/10.1556/2006.8.2019.08
- Finner, H. (1993). On a monotonicity problem in step-down multiple test procedures. *Journal of the American Statistical*

Association, 88(423), 920–923. https://doi.org/10.1080/01621459. 1993.10476358

- Garner, D. M. (1991). *Eating disorder inventory-2*. Psychological Assessment Resources.
- Garner, D. M. (1998). Inventario de Trastornos de la Conducta alimentaria (EDI-2)-Manual (TEA). TEA.
- Golden, C. J. (1978). Stroop colour and word test. Age, 15, 90.
- Golden, C. J. (2001). *Stroop: Test de colores y palabras: Manual.* TEA ediciones.
- González de Rivera, J. L., de las Cuevas, C., Rodríguez Abuín, M. Y., & Rodríguez Pulido, F. (2002). SCL-90-R. Cuestionario de 90 síntomas. Manual. TEA ediciones.
- Grant, J. E., & Chamberlain, S. R. (2019). Neurocognitive findings in young adults with binge eating disorder. *International Journal of Psychiatry in Clinical Practice*, 1(1), 71–76. https:// doi.org/10.1080/13651501.2019.1687724
- Grissom, N. M., & Reyes, T. M. (2019). Let's call the whole thing off: Evaluating gender and sex differences in executive function. *Neuropsychopharmacology*, 44(1), 86–96. https://doi.org/10. 1038/S41386-018-0179-5
- Guillaume, S., Gorwood, P., Jollant, F., Van den Eynde, F., Courtet, P., & Richard-Devantoy, S. (2015). Impaired decision-making in symptomatic anorexia and bulimia nervosa patients: A meta-analysis. *Psychological Medicine*, 45(16), 3377–3391. https://doi.org/10.1017/S003329171500152X
- Gutiérrez-Zotes, J. A., Bayón, C., Montserrat, C., Valero, J., Labad, A., Cloninger, C., & Fernández-Aranda, F. (2004). Temperament and Character Inventory-Revised (TCI-R). Standardization and normative data in a general population sample. *Actas Españolas de Psiquiatría*, 32(1), 8–15.
- Hagan, K. E., Christensen, K. A., & Forbush, K. T. (2020). A preliminary systematic review and meta-analysis of randomizedcontrolled trials of cognitive remediation therapy for anorexia nervosa. *Eating Behaviors*, 37, 101391. https://doi. org/10.1016/j.eatbeh.2020.101391
- Hintsanen, M., Jokela, M., Cloninger, C. R., Pulkki-Råback, L., Hintsa, T., Elovainio, M., Josefsson, K., Rosenstrom, T., Mullola, S., Raitakari, O. T., & Keltikangas-Järvinen, L. (2012). Temperament and character predict body-mass index: A population-based prospective cohort study. *Journal of Psychosomatic Research*, 73(5), 391–397. https://doi.org/10.1016/j. jpsychores.2012.08.012
- Hudson, J. I., Hiripi, E., Pope, H. G., & Kessler, R. C. (2007). The prevalence and correlates of eating disorders in the national comorbidity survey replication. *Biological Psychiatry*, *61*(3), 348–358. https://doi.org/10.1016/j.biopsych.2006. 03.040
- Hybel, K. A., Mortensen, E. L., Lambek, R., Højgaard, D. R. M. A., & Thomsen, P. H. (2017). Executive function predicts cognitive-behavioral therapy response in childhood obsessivecompulsive disorder. *Behaviour Research and Therapy*, 99, 11–18. https://doi.org/10.1016/J.BRAT.2017.08.009
- Kekic, M., Bartholdy, S., Cheng, J., McClelland, J., Boysen, E., Musiat, P., O'Daly, O. G., Campbell, I. C., & Schmidt, U. (2016). Increased temporal discounting in bulimia nervosa. *International Journal of Eating Disorders*, 49(12), 1077–1081. https://doi.org/10.1002/eat.22571
- Kelley, K., & Preacher, K. J. K. (2012). On effect size. Psychological Methods, 17(2), 137–152. https://doi.org/10.1037/a0028086

- Kittel, R., Brauhardt, A., & Hilbert, A. (2015). Cognitive and emotional functioning in binge-eating disorder: A systematic review. *International Journal of Eating Disorders*, 48(6), 535–554. https://doi.org/10.1002/eat.22419
- Lantrip, C., Isquith, P. K., Koven, N. S., Welsh, K., & Roth, R. M. (2016). Executive function and emotion regulation strategy use in adolescents. *Applied Neuropsychology: Child*, 5(1), 50–55. https://doi.org/10.1080/21622965.2014.960567
- Lavagnino, L., Arnone, D., Cao, B., Soares, J. C., & Selvaraj, S. (2016). Inhibitory control in obesity and binge eating disorder: A systematic review and meta-analysis of neurocognitive and neuroimaging studies. *Neuroscience & Biobehavioral Reviews*, 68, 714–726. https://doi.org/10.1016/j.neubiorev.2016.06.041
- Lezak, M. D., Howieson, D. B., Bigler, E. D., & Tranel, D. (2012). Neuropsychological assessment. In *Neuropsychological assessment* (5th ed.). Oxford University Press.
- Lucas, I., Miranda-Olivos, R., Testa, G., Granero, R., Sánchez, I., Sánchez-González, J., Jimenez-Murcia, S., & Fernández-Aranda, F. (2021). Neuropsychological learning deficits as predictors of treatment outcome in patients with eating disorders. *Nutrients*, 13(7), 2145. https://doi.org/10.3390/nu13072145
- MacKillop, J., Weafer, J. C., Gray, J., Oshri, A., Palmer, A., & de Wit, H. (2016). The latent structure of impulsivity: Impulsive choice, impulsive action, and impulsive personality traits. *Psychopharmacology*, 233(18), 3361–3370. https://doi.org/10. 1007/s00213-016-4372-0
- Mallorquí-Bagué, N., Mestre-Bach, G., Lozano-Madrid, M., Granero, R., Vintró-Alcaraz, C., Fernández-Aranda, F., Gomez-Pena, M., Moragas, L., Del Pino-Gutierrez, A., Menchon, J. M., & Jiménez-Murcia, S. (2021). Gender and gambling disorder: Differences in compulsivity-related neurocognitive domains. *Addictive Behaviors*, 113, 106683. https://doi.org/10. 1016/j.addbeh.2020.106683
- Mansouri, F. A., Fehring, D. J., Gaillard, A., Jaberzadeh, S., & Parkington, H. (2016). Sex dependency of inhibitory control functions. *Biology of Sex Differences*, 7(1), 11. https://doi.org/ 10.1186/S13293-016-0065-Y
- Matsumoto, J., Hirano, Y., Numata, N., Matzuzawa, D., Murano, S., Yokote, K., Iyo, M., Shimizu, E., & Nakazato, M. (2015). Comparison in decision-making between bulimia nervosa, anorexia nervosa, and healthy women: Influence of mood status and pathological eating concerns. *Journal of Eating Disorders*, 3(1), 14. https://doi.org/10.1186/s40337-015-0050-6
- Miranda, A. R., Franchetto Sierra, J., Martínez Roulet, A., Rivadero, L., Serra, S. V., & Soria, E. A. (2020). Age, education and gender effects on Wisconsin card sorting test: Standardization, reliability and validity in healthy argentinian adults. *Neuropsychology, Development, and Cognition. Section B, Aging, Neuropsychology and Cognition, 27*(6), 807–825. https://doi. org/10.1080/13825585.2019.1693491
- Mohlman, J., & Gorman, J. M. (2005). The role of executive functioning in CBT: A pilot study with anxious older adults. *Behaviour Research and Therapy*, 43(4), 447–465. https://doi. org/10.1016/j.brat.2004.03.007
- Núñez-Navarro, A., Agüera, Z., Krug, I., Jiménez-Murcia, S., Sánchez, I., Araguz, N., Gorwood, P., Granero, R., Penelo, E., Karwautz, A., Moragas, L., Saldana, S., Treasure, J., Menchon, J. M., & Fernández-Aranda, F. (2012). Do men with eating disorders differ from women in clinics, psychopathology and

WILEY 389

personality? *European Eating Disorders Review*, 20(1), 23–31. https://doi.org/10.1002/erv.1146

- Perpiñá, C., Segura, M., & Sánchez-Reales, S. (2017). Cognitive flexibility and decision-making in eating disorders and obesity. *Eating and Weight Disorders*, 22(3), 435–444. https://doi.org/ 10.1007/s40519-016-0331-3
- Perrine, K. (1993). Differential aspects of conceptual processing in the category test and Wisconsin card sorting test. *Journal of Clinical and Experimental Neuropsychology*, 15(4), 461–473. https://doi.org/10.1080/01688639308402571
- Rende, B. (2000). Cognitive flexibility: Theory, assessment, and treatment. Seminars in Speech and Language, 21(2), 121–132. https://doi.org/10.1055/s-2000-7560
- Rodríguez-Cano, T., Beato-Fernandez, L., Rojo-Moreno, L., & Vaz-Leal, F. J. (2014). The role of temperament and character in the outcome of depressive mood in eating disorders. *Comprehensive Psychiatry*, 55(5), 1130–1136. https://doi.org/10.1016/j. comppsych.2014.02.009
- Schag, K., Schönleber, J., Teufel, M., Zipfel, S., & Giel, K. E. (2013). Food-related impulsivity in obesity and binge eating disorder a systematic review. *Obesity Reviews*, 14(6), 477–495. https:// doi.org/10.1111/obr.12017
- Schmitt, D. P., Long, A. E., McPhearson, A., O'Brien, K., Remmert, B., & Shah, S. H. (2017). Personality and gender differences in global perspective. *International Journal of Psychology*, 52, 45–56. https://doi.org/10.1002/ijop.12265
- Smink, F. R. E., Van Hoeken, D., & Hoek, H. W. (2012). Epidemiology of eating disorders: Incidence, prevalence and mortality rates. *Current Psychiatry Reports*, 14(4), 406–414. https:// doi.org/10.1007/s11920-012-0282-y
- StataCorp. (2019). Stata statistical software: Release 16. StataCorp LLC.
- Strother, E., Lemberg, R., Stanford, S. C., & Turberville, D. (2012). Eating disorders in men: Underdiagnosed, undertreated, and misunderstood. *Eating Disorders*, 20(5), 346–355. https://doi. org/10.1080/10640266.2012.715512
- Svaldi, J., Brand, M., & Tuschen-Caffier, B. (2010). Decision-making impairments in women with binge eating disorder. *Appetite*, 54(1), 84–92. https://doi.org/10.1016/j.appet.2009.09.010
- Tchanturia, K., Liao, P. C., Forcano, L., Fernández-Aranda, F., Uher, R., Treasure, J., Schmidt, U., Penelo, E., Granero, R., Jimenez-Murcia, S., Sanchez, I., & Campbell, I. C. (2012). Poor decision making in male patients with anorexia nervosa. *European Eating Disorders Review*, 20(2), 169–173. https://doi. org/10.1002/erv.1154

- Turton, R., Nazar, B. P., Burgess, E. E., Lawrence, N. S., Cardi, V., Treasure, J., & Hirsch, C. R. (2018). To go or not to go: A proof of concept study testing food-specific inhibition training for women with eating and weight disorders. *European Eating Disorders Review*, 26(1), 11–21. https://doi.org/10.1002/erv.2566
- Weider, S., Indredavik, M. S., Lydersen, S., & Hestad, K. (2015). Neuropsychological function in patients with anorexia nervosa or bulimia nervosa. *International Journal of Eating Disorders*, 48(4), 397–405. https://doi.org/10.1002/eat.22283
- Welch, E., Jangmo, A., Thornton, L. M., Norring, C., von Hausswolff-Juhlin, Y., Herman, B. K., Pawaskar, M., Larsson, H., & Bulik, C. M. (2016). Treatment-seeking patients with binge-eating disorder in the Swedish national registers: Clinical course and psychiatric comorbidity. *BMC Psychiatry*, 16(1), 163. https://doi.org/10.1186/s12888-016-0840-7
- Wu, M., Giel, K. E., Skunde, M., Schag, K., Rudofsky, G., de Zwaan, M., Zipfel, S., Herzog, W., & Friederich, H.-C. C. (2013). Inhibitory control and decision making under risk in bulimia nervosa and binge-eating disorder. *International Journal of Eating Disorders*, 46(7), 721–728. https://doi.org/10.1002/eat. 22143
- Wu, M., Hartmann, M., Skunde, M., Herzog, W., & Friederich, H.-C. (2013). Inhibitory control in bulimic-type eating disorders:
  A systematic review and meta-analysis. *PLoS One*, 8(12), e83412. https://doi.org/10.1371/journal.pone.0083412
- Zayas, L. V., Wang, S. B., Coniglio, K., Becker, K., Murray, H. B., Klosterman, E., Kay, B., Bean, P., Weltzin, T., Franko, D. L., Eddy, K. T., & Thomas, J. J. (2018). Gender differences in eating disorder psychopathology across DSM-5 severity categories of anorexia nervosa and bulimia nervosa. *International Journal of Eating Disorders*, 51(9), 1098–1102. https://doi.org/ 10.1002/eat.22941

How to cite this article: Mallorquí-Bagué, N., Lozano-Madrid, M., Granero, R., Mestre-Bach, G., Vintró-Alcaraz, C., Sánchez, I., Jiménez-Murcia, S., & Fernández-Aranda, F. (2023). Cognitive and clinical gender-related differences among bingespectrum eating disorders: Analysis of therapy response predictors. *European Eating Disorders Review*, *31*(3), 377–389. https://doi.org/10.1002/erv. 2961